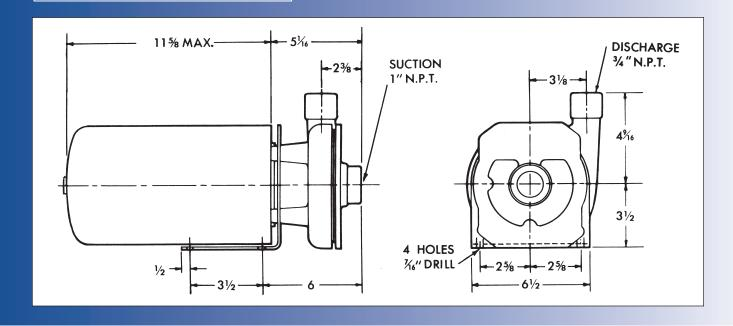
Ampco Centrifugal Pumps

DATA SHEET

MODEL KC2 1X³/₄
STAINLESS STEEL

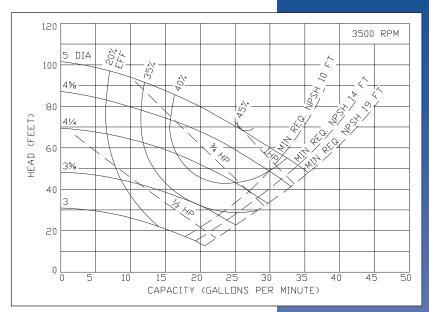




НР	FRAME	APPROX. WEIGHT (LBS)
1/2	56J	46
3/4	56J	48
1	56J	52
2	56J	61

MATERIAL SPECIFICATIONS

PART NAME	STAINLESS STEEL
Casing	316 Stainless
Cover	316 Stainless
Impeller	316 Stainless
Bracket	Steel



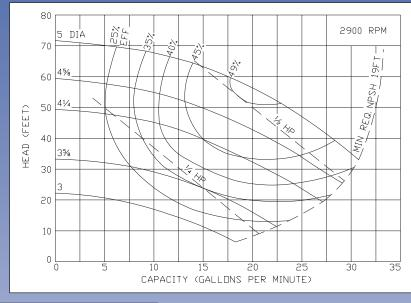
Ampco Centrifugal Pumps

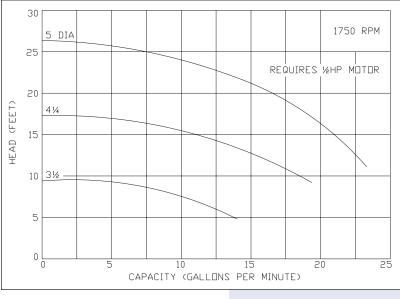
MODEL KC2 1X³/₄
STAINLESS STEEL

Curves show approximate characteristics based on clear 68° water.
Rated point is guaranteed.

Standard K Series pumps have threaded NPT connections and are mounted on 56J frame motors.

Seal options include Type 21 and Type 9 with choice of sealing materials.





Ampco Pumps Company

4424 West Mitchell Street Milwaukee, Wisconsin 53214 PHONE (414) 643-1852 FAX (414) 643-4452