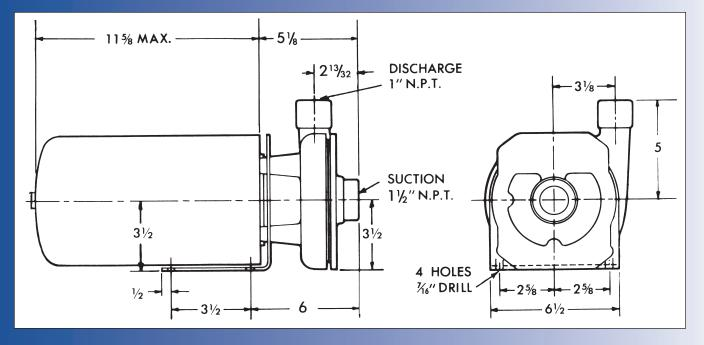
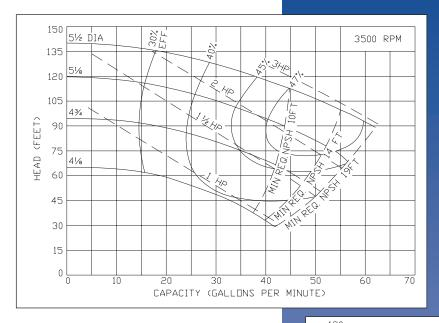
<section-header><section-header><text><text><text>



HP	FRAME	APPROX. WEIGHT (LBS)
1/2	56J	48
1	56J	50
2	56J	63
3	56J	67

MATERIAL SPECIFICATIONS

PART NAME	NICKEL ALUMINUM BRONZE	STAINLESS STEEL
Casing	AMPCO [®] 483	316 Stainless
Cover	AMPCO [®] 483	316 Stainless
Impeller	AMPCO [®] 483	316 Stainless
Bracket	Steel	Steel



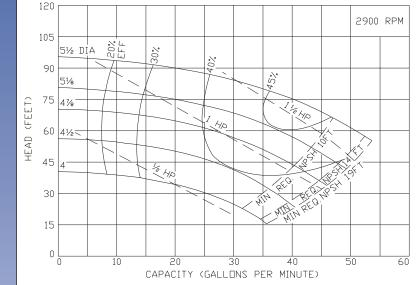
Ampco Centrifugal Pumps

MODEL KC2 11/2 X 1

Curves show approximate characteristics based on clear 68° water. Rated point is guaranteed.

Standard K Series pumps have threaded NPT connections and are mounted on 56J frame motors.

Seal options include Type 21 and Type 9 with choice of sealing materials.



40 1750 RPM 5½ DIA 35 REQUIRES 1/2 HP MOTOR 30 5% 25 HEAD (FEET) 41/ 20 15 10 5 0 35 40 20 25 30 5 CAPACITY (GALLONS PER MINUTE)

Ampco Pumps Company

4424 West Mitchell Street Milwaukee, Wisconsin 53214 PHONE (414) 643-1852 FAX (414) 643-4452